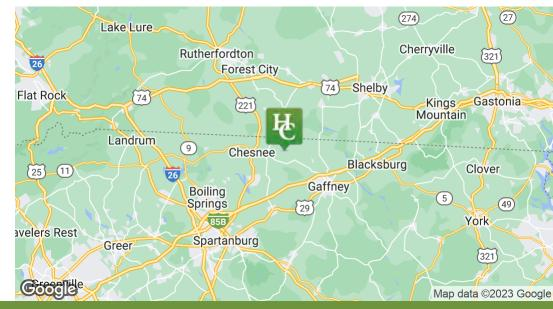
Carolina Ridge Rd Gaffney, SC 29341





Parcels from ± 5.38 to ± 12 Acres

- Mini farm lots available in various sizes, from 5.38 acres up to 12 acres.
- Located in growing Cherokee County
- Conveniently located while still in a quiet, rural setting.
- Only 20 minutes to Downtown Gaffney, 30 minutes to Downtown Spartanburg, 50 minutes to Downtown Greenville and 1 hour to Downtown Charlotte
- Just off Scenic Hwy 11
- 10 Minutes to Cowpens National Battlefield
- Enjoy gorgeous mountain views from your own slice of heaven!



No Warranty Or Representation, Express Or Implied, Is Made As To The Accuracy Of The Information Contained Herein, And The Same Is Submitted Subject To Errors, Omissions, Change Of Price, Rental Or Other Conditions, Prior Sale, Lease Or Financing, Or Withdrawal Without Notice, And Of Any Special Listing Conditions Improved By Our Principals No Warranties Or Representations. Are Made As To The Condition Of The Property Or Any Hazards Dallas Wright +1 843 505 2644 dwright@naiearlefurman.com



Carolina Ridge Rd Gaffney, SC 29341

CAROLINA RIDGE FARMS









No Warranty Or Representation, Express Or Implied, Is Made As To The Accuracy Of The Information Contained Herein, And The Same Is Submitted Subject To Errors, Omissions, Change Of Price, Rental Or Other Conditions, Prior Sale, Lease Or Financing, Or Withdrawal Without Notice, And Of Any Special Listing Conditions Imposed By Our Principals No Warranties or Representations Are Made As To The Condition Of The Property Or Any Hazards Contained Therein Are Any To Be Implied.

Dallas Wright +1 843 505 2644 dwright@naiearlefurman.com



Carolina Ridge Rd Gaffney, SC 29341









No Warranty Or Representation, Express Or Implied, Is Made As To The Accuracy Of The Information Contained Herein, And The Same Is Submitted Subject To Errors, Omissions, Change Of Price, Rental Or Other Conditions, Prior Sale, Lease Or Financing, Or Withdrawal Without Notice, And Of Any Special Listing Conditions Imposed By Our Principals No Warranties Or Representations Are Made As To The Condition Of The Property Or Any Hazards Contained Therein Are Any To Be Implied.

Dallas Wright +1 843 505 2644 dwright@naiearlefurman.com



Carolina Ridge Rd Gaffney, SC 29341

LOT PRICING

	Lot	
Lot #	Size	Sales Price
6	7.68	\$130,645
7	6.08	\$111,166
8	6.08	\$111,368
9	6.09	\$111,158
_10	6.09	\$ 111,295
11	6.55	\$115,766
12	7.47	\$128,535
13	8.38	\$145,095
-14	8.83	\$151,044
-15	7.97	\$ 138,436
-16	7.04	\$119,816
- 17	6.24	\$109,824
18	16.93	\$287,912

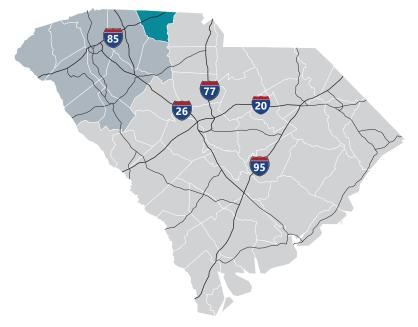






Cherokee County

The county was named for the Cherokees who once made it their home. It was formed in 1897, and the county seat is Gaffney. Iron mining was such an important activity in this region before the Civil War, it is sometimes called the Old Iron District. Today, Cherokee County enjoys a thriving and profitable local economy and an abundance of natural and manufactured resources. Cherokee County sits in a prime location just off I-85 between Charlotte, NC and Greenville/Spartanburg, SC. Charlotte's Douglas International Airport and the Greenville-Spartanburg International Airport are both within 45 miles and the mainline of Norfolk Southern Railroad runs through Cherokee County. The Port of Charleston is easily accessible via major highways. Cherokee County offers an unbeatable combination of such factors as an abundant and educated work force with customized training by South Carolina Special Schools, a diversified industrial base, a high standard of living and quality of life, pro-business local governments, and easy access to transportation routes.



Total Population

				Growth
	2010	2021	2026	Rate ¹
Cherokee County	55,342	57,965	59,228	0.43%
Upstate SC	1,362,073	1,544,124	1,631,029	1.10%
South Carolina	4,625,364	5,321,206	5,665,411	1.26%

1Projected Annual Growth Rate 2021-2026

Population by Age

	2010	2021	2026
Under 5	6.7%	5.8%	5.7%
5 to 9	6.7%	6.2%	5.9%
10 to 14	6.9%	6.3%	6.4%
15 to 24	13.8%	11.3%	11.4%
25 to 34	11.5%	13.4%	10.9%
35 to 44	13.9%	12.2%	13.2%
45 to 54	14.2%	13.2%	12.6%
55 to 64	12.8%	13.3%	13.3%
65+	13.5%	18.3%	20.6%
Median Age	38.2	40.6	42.2

38.7% of the 2021 population is prime working age

Households & Families

	2010	2021	2026
Total Households	21,519	22,398	22,901
Total Families	14,941	15,255	15,515
Average HH Size	2.54	2.54	2.54
Renter Occupied*	31.1%	31.0%	30.1%
Owner Occupied*	68.9%	69.0%	69.9%

^{*}Housing tenure data is a percentage of total occupied housing units

Median Household Income

	2021	2026
Cherokee County	\$39,855	\$43,395
South Carolina	\$55,711	\$61,082
United States	\$64,730	\$72,932

Population by Race & Ethnicity

	2010	2021	2026
White	75.0%	74.5%	73.9%
Black	20.4%	19.7%	19.4%
American Indian/ Alaska Native	0.4%	0.4%	0.5%
Asian	0.6%	0.6%	0.7%
Hawaiian/ Pacific Islander	0.0%	0.0%	0.0%
Some Other Race	2.2%	2.8%	3.3%
Two or More Races	1.4%	1.9%	2.2%
Hispanic Origin (Any Race)	3.7%	4.7%	5.4%

Per Capita Income

	2021	2026
Cherokee County	\$21,500	\$23,698
South Carolina	\$30,714	\$34,369
United States	\$35,106	\$39,378

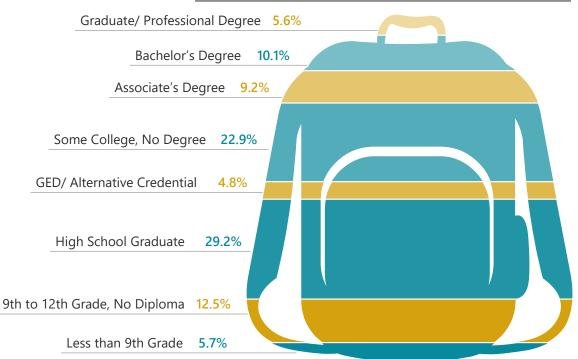
2021 Highest Education Attainment, Age 25+





Bachelor's Degree or Higher

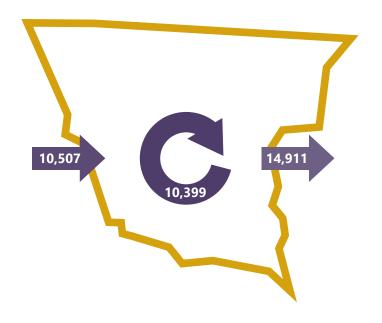






Travel Distance to Work Less than 10 miles 38.5% 10-24 miles 25.1% 25-50 miles 18.5% 50 miles or more 17.8% 63.6% of workers travel less than 25 miles

Worker Inflow/Outflow



Live and Work in Cherokee County 10,399

Commute into Cherokee County 10,507

Commute Out of Cherokee County 14,911

Where Do Cherokee County Workers Live?

Cherokee County	49.7%
Spartanburg County	15.1%
Cleveland County, NC	6.1%
Greenville County	3.6%
York County	2.9%
Rutherford County, NC	2.5%
Union County	2.1%
Gaston County, NC	1.5%
Laurens County	1.1%
Anderson County	1.1%

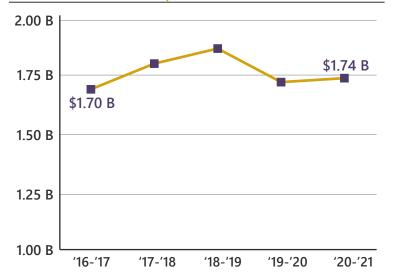
2021 Employment by Industry

	/	
Agriculture/Mining	0.6%	147
Construction	6.0%	1,502
Manufacturing	25.5%	6,398
Wholesale Trade	3.0%	739
Retail Trade	12.5%	3,129
Transportation/Utilities	8.9%	2,228
Information	0.6%	137
Finance/Insurance/Real Estate	3.6%	897
Services	35.9%	9,012
Public Administration	3.6%	895
Total	100%	25,084

2021 Civilian Population in Labor Force (16+)

Labor Force	27,267
Unemployed	8.0%

Gross Retail Sales by Fiscal Year



2021 Business Establishments by Industry



Top 5 Manufacturing Employers

Company	Employees	Primary Product(s)
Nestlé USA	1,000	Frozen prepared foods
Milliken & Company	989	Broadwoven fabrics, fabric dyeing and finishing
Freightliner Custom Chassis Corp	909	Motor home chassis
Hamrick Mills	890	Print cloth, shade cloth & sheeting
Suminoe	400	Ball and roller bearings

Top 5 Non-Manufacturing Employers

Company	Employees	Industry
Cherokee County School District	1,369	Public Education, K-12
Dollar Tree Distribution	700	Logistics
T-Force	400	Logistics
Cherokee Medical Center	300	Health Services
Limestone University	269	Higher Education



Airport Access

Greenville Spartanburg International

- 50 non-stop daily departures
- 17 major cities and airports across the US
 - -Allegiant Air
 - -American Airlines
 - Delta
 - -Southwest Airlines
 - United Airlines
- 1.2M passengers flown in FY2021
- 84,217 tons of air cargo moved in FY2021

Spartanburg Downtown Memorial Airport



Port Access

Inland Port Greer

- 40 miles from the City of Gaffney
- 157,842 rail lifts in FY2021
- 12.3% growth from FY2020

Port of Charleston

- 202 miles from the City of Gaffney
- 2.5 M TEUs handled in FY2021
- 9.63% growth from FY2020



Highway Access

Interstates

I-85

Highways

- US-29

US-150 US-221

- SC-11

2C-11

- SC-18

- SC-105



Rail Access

Rail Providers

- CSX
- Norfolk-Southern



Upstate SC Alliance
John Lummus, President/CEO
864.283.2300
www.upstatescalliance.com



Appalachian Council of Governments 30 Century Circle, Greenville, SC 29607 864.242.9733 www.scacog.org

Additional Resources

www.cherokeecountydevelopmentboard.com www.cherokeecountysc.gov www.cherokeechamber.org www.upstatealliance.com www.upstateforever.org www.southcarolinaparks.com

Sources: ESRI Business Analyst (2021 and 2026 Estimates); US Census Bureau (2010 Census Data); US Bureau of Labor Statistics; Longitudinal Employer-Household Dynamics, US Census Bureau (2018; Commuting Patterns & Where do County Workers Live), Manufacturer's News, Appalachian Council of Governments, Upstate SC Alliance, and SC Department of Revenue and Taxation (Fiscal Year Retail Sales).